## MINUTES OF THE DBE & DEVELOPMENT COMMITTEE MEETING OF THE CONVENTION CENTER AUTHORITY OF THE METROPOLITAN GOVERNMENT OF NASHVILLE & DAVIDSON COUNTY

The DBE & Development Committee Meeting of the Convention Center Authority of the Metropolitan Government of Nashville and Davidson County (CCA) was held on March 26, 2018 at 2:00 p.m. in the Administrative Conference Room of the Administrative Offices at the Music City Center, Nashville, Tennessee.

**DBE & DEVELOPMENT COMMITTEE MEMBERS PRESENT:** Vonda McDaniel, David McMurry, Renata Soto, and Leigh Walton

DBE & DEVELOPMENT COMMITTEE MEMBERS NOT PRESENT: Randy Goodman

**OTHERS PRESENT:** Charles Starks, Jasmine Quattlebaum, Mary Brette Wylly, Donna Gray, Larry Atema, and Roxianne Bethune

The meeting was opened for business at 2:02 p.m. by Chair Vonda McDaniel who stated there was a quorum present.

**ACTION:** Leigh Walton made a motion to approve the DBE & Development Committee Minutes of August 4, 2017. The motion was seconded by Renata Soto and approved unanimously by the committee.

Charles Starks and Jasmine Quattlebaum presented an overview of the DBE & Development Program 2<sup>nd</sup> Quarter and FY 2018 Results (Attachment #1), and there was discussion.

Roxianne Bethune presented an overview of the Expansion Projects Diversity Participation Results (Attachment #1), and there was discussion.

Charles Starks and Larry Atema gave Construction Updates on Fresh Pick Market & Café, Davidson Ballroom and Concourse Expansion, Bollards, Fifth+Broadway Garage, and 424 Lafayette (Attachment #1), and there was discussion.

Charles Starks provided background and the decision regarding project team office space inside the Music City Center, and there was discussion.

With no additional business a motion was made to adjourn and with no objection the DBE & Development Committee of the CCA adjourned at 2:57 p.m.

Respectfully submitted,

Charles L. Starks President & CEO Convention Center Authority

Approved:

Vonda McDaniel, Chair CCA DBE & Development Committee Meeting Minutes of March 26, 2018

### Convention Center Authority 3/26/2018 Attachment #1



## **Appeal of Decisions**

Appeal of Decisions from the Convention Center Authority– Pursuant to the provisions of § 2.68.030 of the Metropolitan Code of Laws, please take notice that decisions of the Convention Center Authority may be appealed if and to the extent applicable to the Chancery Court of Davidson County for review under a common law writ of certiorari. These appeals must be filed within sixty days after entry of a final decision by the Authority. Any person or other entity considering an appeal should consult with private legal counsel to ensure that any such appeals are timely and that all procedural requirements are met.

#### LMG FY18 2<sup>nd</sup> Quarter DBE Participation Summary

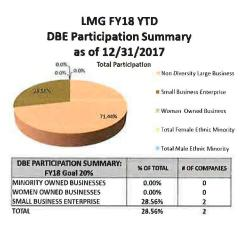


DBE PARTICIPATION SUMMARY: FY18 Goal 20%	% OF TOTAL	I OF COMPANIES
MINORITY OWNED BUSINESSES	0.00%	0
WOMEN OWNED BUSINESSES	0.00%	0
SMALL BUSINESS ENTERPRISE	20.48%	2
TOTAL	20.48%	2

#### LMG FY18 2<sup>nd</sup> Quarter DBE Participation Dollars Spent

FY18 2nd Quarter Reports

DBE Classification	OBE Dollars Spent:
Ethnic Minority Male	
African American Owned	\$0 (0%)
Total Minority Business Enterprise	\$0 (0%)
Total Woman Owned	\$0 (0%)
Total Small Business	\$87,057 (20.48%)
Total DBE Participation	\$87,057 (20.48%)
Total Non Diversity Business	\$338,072 (79.52%)



#### LMG FY18 YTD DBE Participation Dollars Spent as of 12/31/2017

DBE Classification	DBE Dollars Spent:
Ethnic Minority Male	
African American Owned	\$0 (0%)
Total Minority Business Enterprise	\$0 (0%)
Total Woman Owned	\$0 (0%)
Total Small Business	\$277,005 (28.56%)
Total DBE Participation	\$277,005 (28.56%)
Total Non Diversity Business	\$693,023 (71.44%)

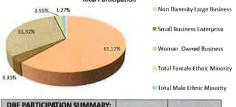
#### Centerplate FY18 2<sup>nd</sup> Quarter DBE Participation Summary



#### Centerplate FY18 2<sup>nd</sup> Quarter DBE Participation Dollars Spent

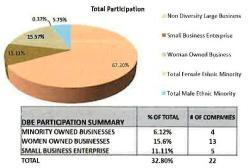
DBE Classification	DBE Dollars Spent:
Ethnic Minority Male	
African American Owned	\$14,958 (1.50%)
Total Minority Business Enterprise	\$47,959 (4.80%)
Total Woman Owned	\$305,941 (30.63%)
Total Small Business	\$26,067 (2.61%)
Total DBE Participation	\$379,966 (38.04%)
Total Non Diversity Business	\$618,894 (61.96%)

#### Centerplate FY18 YTD DBE Participation Summary as of 12/31/2017 Total Participation



DBE PARTICIPATION SUMMARY: FY18 Goal 25%	% OF TOTAL	# OF COMPANIES
MINORITY OWNED BUSINESSES	3,82%	4
WOMEN OWNED BUSINESSES	31.32%	7
SMALL BUSINESS ENTERPRISE	3.33%	2
TOTAL	38.48%	13

### Music City Center FY18 2<sup>nd</sup> Quarter DBE Participation Summary



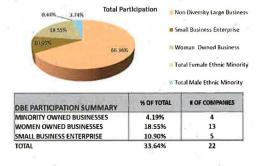
#### Centerplate FY18 YTD DBE Participation Dollars Spent as of 12/31/2017

DBE Classification	DBE Dollars Spent:
Ethnic Minority Male	
African American Owned	\$25,941 (1.27%)
Total Minority Business Enterprise	\$77,866 (3.82%)
Total Woman Owned	\$637,872 (31.32%)
Total Small Business	\$67,865 (3.33%)
Total DBE Participation	\$783,603 (38.48%)
Total Non Diversity Business	\$1,252,712 (61.52%)

#### Music City Center FY18 2<sup>nd</sup> Quarter DBE Participation Dollars Spent

DBE Classification	DBE Dollars Spent:
Ethnic Minority Male	
- African American Owned	\$100,071(5.75%)
Ethnic Minority Female	
African American Owned	\$6,501 ( 37%)
Total Minority Business Enterprise	\$106,572 (6.12%)
Total Woman Owned	\$270,906 (15.57%)
Total Small Business	\$193,298 (11.11%)
Total DBE Participation	\$570,776 (32.80%)
Total Non Diversity Business	\$1,169,550 (67.20%)

#### Music City Center FY18 YTD DBE Participation Summary as of 12/31/2017



#### Music City Center FY18 YTD DBE Participation Dollars Spent as of 12/31/2017

DBE Classification	DBE Dollars Spent:
Ethnic Minority Male	
African American Owned	\$109,321 (3.74%)
Ethnic Minority Female	
African American Owned	\$12,991(.44%)
Total Minority Business Enterprise	\$122,312 (4.19%)
Total Woman Owned	\$541,774 (18,55%)
Total Small Business	\$318,476 (10.90%)
Total DBE Participation	\$982,562 (33.64%)
Total Non Diversity Business	\$1,938,301(66.36%)

#### **OMNI 2017 Local Participation**

COMMITMENT TO LOCAL HIRING	Int	-				a Vite	101	ma	548	000	N-ON	OB
iotal FTEs GOAL: 300	715	730	718		m	710	\$22	646	644	68.7	643	443
IT FTES (40 hours) Residents of Hashville Metropolitan Statistical Jaea Goal: 250	708	771	128		210	706		678	687	678	681	615
# 1115 (AD hours) Residents of Dashburn County Goal: 200	575	584	\$97	599	536	100	w	540	50	SHP	540	534

#### **OMNI 2017 DBE Participation**

UPPLY AND ERVICE IXPENDITURE COMMITMENT	14	-	MAR	-	Mar	100			-	DAT	-	DIS	2011 Teta 1
Hashville Hetropolitan Halistical Area Kainesses Goat: 100.000/yr	100.00	SSNL HH	12117 ) 41	101.577	5116 500	1147.78	5443 264	1141725	SILADIA	1220.134	5112-519	100.375	52,116,120
and women swned susiness enterprises iosi: \$50.000/j=	SILLISO	174.113	58,118	11233	81.99	171.41/	\$15.391	121.606	518.154	\$ 19.765	513.340	323,808	\$304,199

## **DBE HAPPENINGS**



# **Construction Progress**

Convention Center Authority 3/26/2018 Attachment #1

Luffren by Construction	DBI Contractors	OBI 5 To Date	COL % To Date
Maserity Owned Danisers Extition		\$795,343.79	40%
	At as Management	\$1.30 %	0.05**
and the second second second	Care Supply	\$1,715 87	103%
	Concrete Plump Partners	114 323 15	0.50%
	Carry Electric	\$112,7919)	11975
	lens fi Young	\$16.455.75	0.726
	Lopac	\$9,602.FH	0.07%
	197	1504.053.15	453%
	Seuce/link	\$5,112.29	009,
	The Workbeile	\$25man	125
Wanas Owned Ballers Estates		NYELEN	4.7134
Print	Access Data	\$118,813,97	1281
	Califeran	MULLIN	105°,
	5.Solders	\$15:5 %	0.6%
	Har Quest Times	32000.12	0.16%
	Merce Ekstru	\$240,855.31	1.625
	Rum Tool	\$77,00143	0,99%
	Real advarca	10.66.02	002%
	Sume Tree	SHESHAL	-079.
	Shaw Tracking	\$4,530.88	ungs,
	YAD Consulture	6.35.3	0.07

Nexal Divence Values	MI MI	KLM/UH4 KB	23.17%
	Minemu be	969036	1.544
	(ada Chapa)	(DOM:N	4.9%
	The first bounces.	140.00170	She
	Oldon	BLIG OF	2571
	D hadd	6112-050-02	54/5
	the form	12 il stoan	17%
	LAst Code See	85833875	\$165
	Mana, City Hann	N.Co.al	0.02%
	Man City Task	AL DA IN	275
	Notify Class Wated	WAN?II	0.77%
	inka's liminik Calay	171510	6.4M
	Tonama Cologonal	111.500 m	0.20%
	and and a second	harts -	M. Mrs.
Total DAE Participation	0 10 - 11	\$4,472,689,67	-
Total Date Farmingstein			ALLEY 38
			Constant of the local division of the local
Estal Spott - San Forum and Inner			e of fin oprieffeite
inities to home at the		Elizabet () Initia Persidentian Initiate formation Initiate formation Initiate formation	105 UN 016
6		Tata Personalan I Manta San S Alban San S Tata San San S	
6		Tata Personalan I Manta San S Alban San S Tata San San S	115 UN 216



# **Construction Updates**

Muca City





Convention Center Authority 3/26/2018 Attachment #1

